

MOBILITY OPPORTUNITIES

MEETING AGENDA

- ➤ What is a mobility period?
- Opportunities offered by UNIPD
- > Our tips: how to plan a smooth mobility period
- ➤ The step-by-step procedure to apply for Erasmus+/Semp



Are you aware of the possibility of spending a period of mobility during your studies?



Why this meeting?

- To inform you about all the possibilities that UNIPD offers to students who want to spend a period of study abroad
- ✓ Willing to help you to prepare a personalised mobility path
- ✓ To guide you throughout all the options





Main characteristics of a mobility period



- ✓ Opportunity to study in another university, in person or online, work on a thesis, cooperate in a project or take an internship abroad
- ✓ On a voluntary basis
- ✓ Economic contribution
- ✓ Regulated by calls of application: plan well in advance!
- ✓ Heterogeneous duration and departures
- ✓ Different contact person/office depending on the call/on the programme



Mobility is a life-changing experience for students. Why?



- ✓ Boost your career
- √ Grow your professional and academic network
- ✓ Develop great transversal skills for your CV
- ✓ Facilitate personal development
- ✓ Broaden your mindset by meeting new people





We know it can be scary, but

too costly

too much bureaucracy

plan in advance

long procedure but office in support for a smooth process

too scared

am already abroad

many services dedicated to you, ready to help


you will not get another opportunity, don't miss this chance!








Europe is a **multicultural** and **multilingual** entity



Erasmus of Rotterdam 1466 - 1536




OPPORTUNITIES OFFERED BY UNIPD

MOBILITY PROGRAMME	WHAT IS IT?
Erasmus+ for Studies	Study period abroad in the European Union. Duration: between 2 and 12 months
Erasmus+ for study beyond Europe	Study period abroad in non-European countries. Duration: between 2 and 12 months
ARQUS Alliance	Opportunities offered by the ARQUS Alliance, equated to the Erasmus project. Direct agreements of the University of Padua with prestigious universities in Europe.
SEMP - Swiss European Mobility Programme	Study period abroad in Switzerland. Duration: between 2 and 12 months
Erasmus+ for Traineeship	Internship period at a foreign company. Can be carried out up to 12 months after graduation. Duration: up to 12 months
Ulisse Programme	Study period abroad in non-European countries. Duration: between 2 and 12 months



MOBILITY PROGRAMME	WHAT IS IT?
Virtual Exchange	Student-centered collaborative group work, aiming at the creation of a joint project and/or discussion of interdisciplinary issues
Virtual Mobility (VIP)	Online lessons and online interaction with other students/tutors
Blended Intensive Programmes (BIP)	Part of the Erasmus+ Project: virtual lessons combined with in presence exchange period



OUR TIPS



Start well in advance to prepare yourself: plan each step to avoid last minute problems!



Before applying for an exchange period:



consider your study plan



check the agreements between universities



remember: each university has a **different system**



discover if there are scholarships incompatibilities

In case of physical mobility:





residency permit



financial means



OUR TIPS – STUDY PLAN

You are **actively involved** in the creation of your study plan!

- ✓ **Look for information** in the website of the University you are interested in
- √ Check which exams you may choose abroad (agreements between universities/departments)
- ✓ Compare it with the exams required in your study plan






Pros:

- √ You will improve your level of autonomy
- ✓ You will boost your problem solving skills
- ✓ You will enhance your decision making skills



Students enrolled in the Master's degree programme in Medical Biotechnologies can perform thesis related activities only and not exams





OUR TIPS – DIDACTIC ACTIVITIES

✓ Not all the exams offered by the partner university are available to exchange students



Check the **agreements** between university/departments Check the modality of enrolments to courses (e.g.: click days)

✓ Do you want to **work on your thesis** while in exchange?



Check the availability of the partner

✓ Plan wisely when you want to leave



Consider the organization of **academic years**, when your **residence permit** expires, when **exam sessions** are set


✓ Check language requirements asked by hosting universities



Check if you fulfill the requirements



<u>CLA</u> organises <u>language courses</u> for exchange students who have been selected for a mobility period. Remember you can obtain <u>language</u> certifications from CLA.



OUR TIPS: PHYSICAL MOBILITY



OUR TIPS - PHYSICAL MOBILITY: RESIDENCY PERMIT

Do you have a RESIDENCY PERMIT to stay in Italy?



When you leave for a mobility period you should have a **residency permit in Italy valid** for the period of your staying abroad



Pay attention to the **expiry date** of your residence permit



Plan your mobility period when your residency permit is valid



Consider to **renew** it well in **advance**

Always contact **SAOS Desk** for information and procedures

Email: saos@unipd.it

Book an appointment with SAOS Desk





OUR TIPS - PHYSICAL MOBILITY: VISA

Would you need a VISA, a Residence Permit for the country of destination, both or some other paperworks?





- ✓ Get information well in advance about required documents
- ✓ Be prepared: you will be asked for a proof of financial means

Each situation is different



Get information from your hosting University and from the National Organisation's website of the country of destination



Check the requirements contacting the relevant **embassy/consulate** in Italy





OUR TIPS - PHYSICAL MOBILITY: FINANCIAL ASPECTS

Be sure you consider all the FINANCIAL ASPECTS when you decide to apply for a period abroad!

✓ You will not be asked to pay **tuition fees** at the hosting university.



But there is the possibility you will be asked for a fee.

✓ Evaluate if you are moving to a **high spending** or **low spending** destination.



Check in advance with the hosting university



In some countries there is a crisis of accommodation.

✓ Remember you need to look for an accommodation abroad.



Check in advance if the hosting university offers an accommodation to exchange students



OUR TIPS - PHYSICAL MOBILITY: FINANCIAL ASPECTS



Remember!

✓ Don't rely only on the mobility scholarship



The grant is divided into **two installment**: the first one, which can be paid up to **60 days** after the beginning of the mobility period, and the second one, paid after **the end** of the exchange period

- ✓ Proof of finance: document released by Erasmus Office, useful for VISA request (not available for departure in I semester: information about scholarships not published yet).
- ✓ The grant depends on the achievement of a minimum number of credits.
 - E.g.: Erasmus programme: at least 12 credits; Ulisse programme: at least 3 credits

- ✓ You can apply for additional contributions. These are defined each year and can change according to ISEE and merit
- ✓ The amount of the scholarship is established according to the actual months you spent abroad



OUR TIPS - PHYSICAL MOBILITY: PROOF OF FINANCE

NORWAY

approximately 10.500 euro/year









GERMANY

approximately 11.200 euro/year











ROMANIA

approximately 2.500 euro/year





CZECH REPUBLIC

approximately 1.524 euro/year









universitypadova



unipd